Report to the Senior Executive Council, Department of Defense

WORKING CAPITAL FUND TASK GROUP

Report FY03-6

Recommendations related to the financial and operational management of the Defense Working Capital Fund

MANAGEMENT OF THE WORKING CAPITAL FUND TASK GROUP REPORT

BACKGROUND: The Defense Working Capital Fund (DWCF) is a revolving fund financial mechanism that involves approximately 200,000 civilian and military personnel providing more than \$85 billion in goods and services. About 20% of DoD's direct appropriation dollars flow through the DWCF on an annual basis. The activities financed in the DWCF form the Department's main organic logistics capability. The DWCF activities rely on sales revenue rather than direct appropriations to finance their operations. DWCF financing is intended to generate sufficient revenue to cover the full costs of its operations, and to provide the flexibility to finance the fund's continuing operations, and therefore customer services, without fiscal year limitation.

The basic tenet of the revolving fund system is to provide the mechanism to enable the effective and efficient provision of services to customers. In DoD those services range from supply management to information services. The financial mechanisms of the DWCF are intended to provide total cost visibility and full cost recovery, and to provide customers with reasonable and consistent charges for services provided. The DWCF achieves these goals and maintains mission-readiness through stabilized billing rates charged to customers, i.e., rates will not fluctuate during a given year of execution. Additionally, the revolving fund principles of total cost visibility and full cost recovery mean there are no hidden costs, and customers are charged for the complete cost of goods and services.

There are five major Working Capital Funds within DoD performing various business activities or functions. They are:

Army Working Capital Fund Army Supply Management Army Depot Maintenance Army Ordnance Army Information Services

WARNING CARITAL FINIS TACK CROUP

Navy Working Capital Fund

Navy Supply Management

Navy Depot Maintenance

Navy Research and Warfare Centers

Navy Public Works

Marine Corps Supply Management

Air Force Working Capital Fund

Air Force Supply Management

Air Force Depot Maintenance

Air Force Information Services

Transportation (TRANSCOM)

Defense-Wide Working Capital Fund

Defense Finance and Accounting Service (DFAS)

Defense Information Systems Agency (DISA)

Defense Logistics Agency (DLA)

Defense Security Service (DSS)

Defense Commissary Agency (DeCA)

DeCA Operations

DeCA Resale

Each of the five major funds operates on a break-even basis over time; that is, it neither makes a profit nor incurs a loss. However, should a profit or a loss occur, the business area would either lower its prices in a subsequent fiscal year, or raise prices in order to realize sufficient funds to cover costs and the realized loss.

Each revolving fund activity is provided with annual Operating and Capital Budgets.

The Operating Budget includes all direct, indirect, and general & administrative costs, including expenses for depreciation of assets. Costs include labor, non-labor, materials, supplies, utilities, real property maintenance, personnel and payroll support.

The Capital Budget includes funding of investment items for industrial equipment, construction, telecommunications equipment, IT infrastructure, and software

Oversight of DWCF activities comes from a range of organizations, including, for financial aspects, the Office of the Under Secretary of Defense (Comptroller). DoD Components designate a management agency or command to be responsible for the day-to-day financial management and functional operation of each DWCF business area. The customers provide the primary oversight role as informed buyers of the services and goods produced by the DWCF activities. The Components also provide periodic financial and management information as required by the OUSD(C).

TASK: The Defense Business Practice Implementation Board (DBB) was tasked with providing recommendations on improving the management of the DWCF. In the absence of a profit motive, it has been difficult to translate and adopt modern management tools to drive operational and financial improvements, which are critical to the Secretary of Defense's transformation efforts.

The Task Group was asked to evaluate current management practices for the DWCF and to provide the following deliverables:

- 1. Identify those areas in the DWCF with the most significant opportunities for improved management based on best business practices in the private sector.
- 2. Develop an action plan for implementation of the specific recommendations.
- ➤ DBB Task Group Chairman: William R. Phillips
- ➤ DBB Task Group Members: Neil Albert, Andrew Siegel
- ➤ DoD Task Group Sponsor: Lawrence J. Lanzillotta, Principal Deputy and Deputy Under Secretary of Defense for Management Reform
- ➤ DoD Liaison: Jeanne Karstens, Director of Revolving Funds
- ➤ DBB Staff: Kelly S. Van Niman (Executive Secretary) and Alexander F. Zemek (Defense Fellow)

PROCESS: The Task Group met with its DoD Sponsor and others in the Office of the Under Secretary of Defense (Comptroller) to gain an understanding of their views with respect to those areas of greatest management concern. The Task Group subsequently held several discussions with its DoD Liaison to define the scope of the Task Group's review. Based on those discussions it was agreed that the Task Group would focus on the following areas:

MODIZNIA ALBIELI EUNIB ELAZ ABAHB

Leadership and accountability Performance incentives Training and job requirements Rate and budget development Metrics and financial reporting

Upon the recommendation of the Task Group's Liaison, the Task Group met with key individuals from Army WCF, Navy WCF, Air Force WCF and the Defense Logistics Agency, which has financial accountability for the Defense-wide WCF. Each representative held primary management responsibility for either operational performance or cash management of their respective Fund. The Task Group is grateful to them for their candid comments and advice for improving the understanding within the Department of DWCF activities, and areas for improved management of the Fund's business practices.

RESULTS: After completing its review of current management practices within the DWCF, and benchmarking those practices against private industry best practices, the Task Group concluded that the DWCF is critical to the ongoing business transformation of the Department of Defense. These funds provide excellent opportunities to test new business practices and implement many initiatives consistent with the Defense Transformation Act. This conclusion is based on the beliefs that the Funds provide cost visibility and the financial mechanisms to drive out excess cost, while improving customer service, and that the Funds provide an opportunity to leverage commercial best practices into common business operations. Please see Attachment A for the Task Group's complete observations and recommendations.

Summary Recommendations

The Task Group recommends the following actions:

Operations Management

Create a single General Manager (civilian) for each fund (Army, Navy, Air Force, Defense-wide, Defense Commissary) and each business activity (supply, depot maintenance, etc.).

 Person(s) responsible for financial, operational and customer satisfaction performance of the Fund/business activity, with their performance tied to specific metrics.

MARIZINA AARITAT EUNIR TAAZ ARAUR

Transfer military leadership to civilian wherever possible for operations within funds.

- o Improve management continuity
- o Support ongoing initiatives of the Defense Transformation Act

Develop/implement a balanced scorecard for the DWCF and DoD leadership.

- Consistent with the approach to the DoD-wide balanced scorecard currently under development
- o Should measure financial, operational and customer satisfaction
- See Appendix B of Attachment A for a list of recommended liquidity and solvency financial metrics.

Cash Management

Standardize accounting and financial definitions and policies across all funds.

- Consistent with BMMP
- o Will facilitate business reporting and analysis

Remove the extraordinary expense of system shutdowns from annual rates to avoid significant rate fluctuations. Use appropriated funds to cover BMMP related system shutdowns.

o e.g. DPPS shutdown resulted in \$100 million loss

Allow capabilities-based budgeting.

o Critical for IT and some capital programs

Modify the rate development and budgeting processes to provide better visibility into customer demand before finalizing rates.

Support MID 903 initiatives in rate structure areas.

WARRIETT FIRE TIME TO A PAIR

Establish formal training program.

- Consistent for all funds, tying operations to financial management - apply best practices like the Air Force training game
- o Leverage eLearning best practices

NEXT STEPS: The Task Group recommends that the Comptroller task the DWCF Corporate Board to review its recommendations and develop an action plan for implementing its recommendations wherever possible.

Respectfully submitted,

William R. Phillips

Attachments:

A) Final Report Presentation

CONTROL OF THE TABLE OF T

Management of the Working Capital Fund

Final Report July 30, 2003



Sponsors

- Larry Lanzillotta (Principal Deputy & DUSD, Management Reform)
- Jeanne Karstens (Director of Revolving Funds and DoD Liaison)

Task Group Members

- Bill Phillips (Chairman)
- Neil Albert
- Andrew Siegel
- Kelly Van Niman (Executive Secretary)
- Alex Zemek (Defense Fellow)

Background

- WCF, or predecessor financial mechanisms have been around since the Defense Act of 1947
- Perceptions of senior leadership are that the WCF aren't effectively or efficiently managed

Objective

 Identify areas for improved management within WCF and make recommendations for applying private sector best practices



Scope

- Review
 - Leadership and accountability
 - Performance incentives
 - Training and job requirements
 - Rate and budget development
 - Metrics and financial reporting

Process

 Review WCF activities; interview financial and logistics personnel; document observations; draw conclusions; make recommendations



WCFs have a significant impact on dollars and people: DWCF Budget = \$85.716 B w/203 K personnel

Army Working Capital Fund (\$8.7B w/20 K per.)

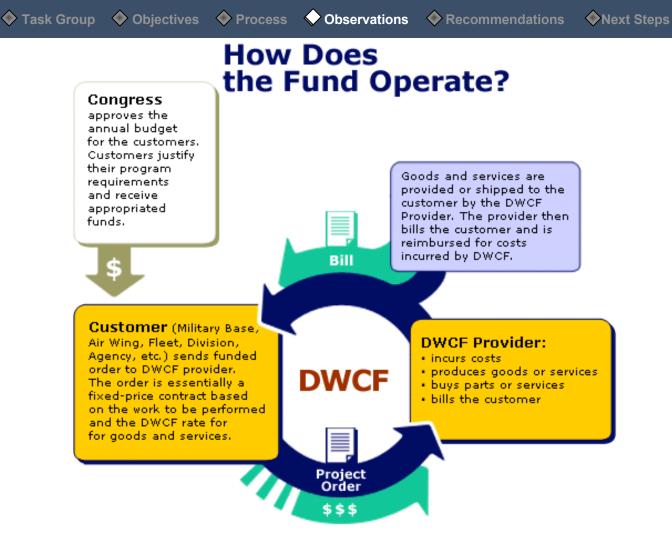
Navy Working Capital Fund (\$22 B w/83 K per.)


Air Force Working Capital Fund (\$20.4 B w/45 K per.)


Defense-wide Working Capital Fund (\$28.2 B w/40 K per.)

Defense Commissary Agency Fund (\$6.3 B w/15 K per.)











◆ Task Group ◆ Objectives ◆ Process ◆ Observations ◆ Recommendations

Next Steps

Defense Working Capital Fund Activities Include:

- Maintenance
- Supply
- Financial Operations
- Shipyards
- Ordnance
- **Information Systems**
- Security
- Telecommunication
- Research & Development

Operations Management

- Leadership and Accountability
- Training and Skills of WCF Professionals
- Incentives and Structure

Cash Management

- Rate Determination (Budget Process)
- Capital Budgeting Process
- Capitalization and Depreciation Discipline



Leadership and Accountability

- Senior leadership perspective
 - Demonstrate lack of understanding of WCF
 - Receive limited metrics from WCF
- Existing metrics focus on financial and operational, not customer satisfaction
 - Metrics are not consistent across the activities
 - DLA has created a balanced scorecard
- Elements of WCF don't come together until too high in the "chain of command"



Leadership and Accountability

- Accountability for WCF activities widespread
- Many WCF activity leaders don't have right blend of skills
 - Most lack appropriate financial background particularly cost management
 - Logistics/operations skills are generally strong



Training and Skills of WCF Professionals

- Management staff don't have good blend of budget, accounting and program expertise
 - Emphasis typically on budgeting
- ERP initiatives will increase training needs
- Typically rely on On-The-Job-Training
- Training, where it exists, is inconsistent between Funds
 - Air Force has developed "training game"
- Not prepared for potential retirement wave

Next Steps



Incentives and Structure

- WCF structure allows flexibility to respond to customer
- Customer-provider relationship is the basis of WCF
- Inconsistent application of performance-based contracts or incentives to improve rates, e.g., supply or maintenance rates
- On-going process to determine what belongs in WCF

Rate Determination (Budget Process)

- Rates are determined based on prior year's approved programs and future anticipated demand
- Actual demand isn't defined until end of Planning Programming, Budgeting & Execution process
- No formal iterative process to cycle back and rebalance rates during year of execution to match program requirements

Rate Determination (Budget Process)

- Budget process is too slow with execution/delivery of services occurring 2 years after rate determination
 - Funds do have flexibility during year of execution
- Rates for Defense-wide Fund Activities built without visibility into what customers plan to spend (unlike Service Funds, don't control appropriations)

Capital Budgeting Process

- Dollar threshold same for all Funds (> \$100K with > 2 years useful life), and depreciation expense included in all Funds' rates
- Review procedures differ among Funds (all receive final OSD approval)
 - Impact on future rates (ROI)
 - Compatibility of investment with mission/automation efforts

Capital Budgeting Process

- Some have strong and disciplined process others believe time is ripe for change
- Desire ability to budget by capabilities vs. line items (e.g. IT and capital purchases)

Capitalization and Depreciation Discipline

- Implementation of Business System Modernization and BMMP could lead to shut down of many systems, resulting in immediate write-downs of depreciation expenses
 - Suggest funds be appropriated to cover one-time expense so Services don't have to pay surcharge in rates (DPPS was a \$100 million write-off)
- Depreciation costs for weapons systems and buildings aren't included all rates (e.g.TRANSCOM) making them lower than they could/should be

Summary Perspective

- WCFs provide mechanism for the business transformation of the Department
 - Provide cost visibility and the financial mechanisms to drive excess costs out while improving service
 - Provide opportunity to leverage commercial best practices into common business operations





◆ Task Group ◆ Objectives ◆ Process ◆ Observations ◆ Recommendations

Next Steps

Operations Management Recommendations

- 1) Create single General Manager (civilian) for each fund (Army, Navy etc.) and fund component (Supply, Depot Maint. etc.)
 - Responsible for financial, operational and customer satisfaction performance, tied to specific metrics
- 2) Transfer military leadership to civilian wherever possible for operations within funds
 - Improve management continuity
 - Support ongoing DoD human capital initiatives



◆ Task Group ◆ Objectives ◆ Process ◆ Observations ◆ Recommendations

Next Steps

Operations Management Recommendations

3) Develop & implement balanced scorecard for WCF and DoD leadership

- Consistent with the approach to the DoD-wide balanced scorecard under development
- Containing financial, operational and customer satisfaction metrics
- Liquidity and Solvency financial metrics are included in Appendix B for consideration





♦ Task Group **♦** Objectives **♦** Process **♦** Observations **♦** Recommendations

Next Steps

Cash Management Recommendations

- 1) Standardize accounting and financial definitions and policies across all funds
 - Consistent with BMMP
 - Will facilitate reporting and analysis
- 2) Remove the extraordinary expense of systems shutdowns from annual rates to avoid significant rate fluctuations. Use appropriated funds to cover BMMP related system shutdowns.
 - e.g. DPPS shutdown resulted in \$100 million loss
- 3) Allow capabilities based budgeting
 - Critical for IT and some capital programs





♦ Task Group **♦** Objectives **♦** Process **♦** Observations **♦** Recommendations

Next Steps

Cash Management Recommendations

- 4) Modify rate development and budgeting process to provide better visibility into customer demand before finalizing rates
- 5) Support MID 903 initiatives in rate structure areas
- 6) Establish formal training program
 - Consistent for all funds, tying operations to financial management – Apply best practices like AF training game
 - Leverage eLearning best practices

- USD (Comptroller) to task the Service/Agency Financial Managers/Comptrollers to designate a senior level representative to work with OUSD(C) staff to implement financial management recommendations and provide input of operational management recommendations
- USD (Comptroller) to send action memo to SecDef to endorse DBB recommendations

Appendix A

WCF Financial Profiles

Appendix A

WCF Financial Profile - Army

			Memo:				
	Obligation		Direct		Civilian	Average	Total
FY 2004	Authority (OA)	Capital	Appn	Total OA	FTE	Military	Pers
A may Cumply	6 151 2	42.0	210.2	6,194.2	2.027	12	2.050
Army Supply	6,151.3	42.9	219.3	,	2,937	13	2,950
Depot Maint	1,777.6	44.1		1,821.7	11,054	119	11,173
Ordnance	654.2	58.5		712.7	5,581	18	5,599
Info Svcs	-	-		-			-
subtotal Army	8,583.1	145.5	219.3	8,728.6	19,572	150	19,722

Appendix A

WCF Financial Profile - Navy

			Memo:			
	Obligation		Direct	Civilian	Average	Total
FY 2004	Authority (OA)	Capital	Appn Total OA	FTE	Military	Pers
Navy Supply	6,703.9	49.8	130.4 6,753.7	5,334	424	5,758
MC Supply	160.6	-	160.6	26	-	26
Shipyards	1,392.4	15.2	1,407.6	11,250	80	11,330
NADEPS	1,915.8	39.3	1,955.1	10,029	127	10,156
MC Depot Maint	193.8	4.0	197.8	1,217	12	1,229
Base Support	1,494.7	19.3	1,514.0	8,300	108	8,408
R&D	8,261.3	109.2	8,370.5	37,706	631	38,337
Navy Transportation	1,691.6	13.1	1,704.7	6,466	624	7,090
subtotal Navy	21,814.1	249.9	130.4 22,064.0	80,328	2,006	82,334



Appendix A

WCF Profile – Air Force

Memo: Direct Appn			Average Military	Total Pers
39.8	9,596.0	2,462	60	2,522
	5 635 6	21 066	238	22 204

	Obligation		Direct	Civilian	Average	Total
FY 2004	Authority (OA)	Capital	Appn Total OA	FTE	Military	Pers
Air Force Supply	9,542.5	53.5	39.8 9,596.0	2,462	60	2,522
Depot Maint	5,468.2	167.4	5,635.6	21,966	238	22,204
Info Svcs	622.6	10.6	633.2	1,221	809	2,030
TRANSCOM	4,344.4	197.0	4,541.4	4,094	14,592	18,686
subtotal Air Force	19,977.7	428.5	39.8 20,406.2	29,743	15,699	45,442

Appendix A

WCF Profile – Defense Agencies

M	em	'n	•
TAT	CIII	v	•

			MICHIO.			
	Obligation		Direct	Civilian	Average	Total
FY 2004	Authority (OA)	Capital	Appn Total OA	FTE	<u>Military</u>	Pers
DLA Supply	20,598.9	213.3	242.7 20,812.2	11,252	371	11,623
DLA Distribution	1,472.8	58.3	1,531.1	8,016	178	8,194
DLA DRMS	287.0	7.7	294.7	1,641	9	1,650
DLA Printing	383.2	-	383.2	723	-	723
DFAS Financial Ops	1,553.4	105.1	1,658.5	13,130	936	14,066
DFAS Info Svcs	199.9	1.0	200.9	1,200	10	1,210
DISA Computing Svcs	616.9	72.7	689.6	2,244	14	2,258
DISA Telecomm	2,577.6	87.2	2,664.8	533	35	568
DSS Security	-	-	-	-	-	-
subtotal Defense-wide	27,689.7	545.3	242.7 28,235.0	38,739	1,553	40,292

Appendix A

WCF Profile – Defense Commissary

			Memo:				
	Obligation		Direct		Civilian	Average	Total
FY 2004	Authority (OA)	Capital	Appn	Total OA	FTE	Military	Pers
Commissary Resale	5,162.7			5,162.7	-	-	-
Commissary Operations	1,111.3	7.8	1,111.3	1,119.1	14,980	13	14,993
subtotal DeCa	6,274.0	7.8	1,111.3	6,281.8	14,980.0	13.0	14,993.0

Appendix B

Liquidity and Solvency Financial Metrics

Appendix B

Liquidity and Solvency Metrics for Financial Statement Analysis

Rationale

- Non-financial managers frequently cite difficulties in interpreting financial reports from WCF entities
- Managers should focus on liquidity and solvency
 - Cited as major concerns among managers
- Consistent measures should be applied across all Funds in the WCF



Appendix B

Inventory Turnover Ratio

 Identifies the frequency in which WCF activities sell inventory and the degree to which WCF activities devote capital to inventories. A higher ratio will indicate that inventory does not remain in stock for extended periods. Managers will want to minimize the amount of capital dedicated to inventories, while still maintaining adequate stocks for customers.

Inventory Turnover Ratio = Cost of Goods Sold During FY

Average Inventory In FY

Average Number of Days Inventory in Stock

 Used to calculate the average number of days that inventory is held until transferred. Most private sector firms will seek to minimize the the number of days that inventory is held in stock.

Avg. No. of Days

Inventory in Stock = Inventory Turnover Ratio



Appendix B

- Accounts Receivable Turnover Ratio
 - Measures the efficiency in the WCF's credit policies to customers and the level of capital needed to maintain the WCF's sales level.

Accounts Receivable Sales During FY

Turnover Ratio = Average Accounts Receivable In FY

- Average Number of Days of Accounts Receivable Outstanding
 - Directly tied to the A/R Turnover Ratio and indicates the term of credit extended to customers. WCF activities should seek to minimize the number of days and the financing of customers' purchases.

Avg. No. of Days

Receivables Outstanding = A/R Turnover Ratio



Appendix B

Accounts Payable Turnover Ratio

 Measures the timing of payment to WCF suppliers. The management of the time between payment to suppliers and receipt of payment from customers is critical for WCFs.

Accounts Payable Purchases During FY

Turnover Ratio = Average Accounts Payable In FY

Average Number of Days of Accounts Payable Outstanding

 This figure should be directly compared to the Average Number of Days of Accounts Receivable Outstanding and ideally it should be greater than the A/R figure. If the A/P figure is less than the A/R figure, the WCF activity could be under financial constraint by the extension of unavailable credit to customers.

Avg. No. of Days of 365 Days

Accounts Payable Outstanding = A/P Turnover Ratio



Appendix B

Working Capital Turnover Ratio

Reflects the amount of working capital funds needed to maintain a given level of sales.
 The calculation of Average Working Capital should exclude short term debt payable and excess cash on hand.

Working Capital

Turnover Ratio

_

Sales During FY

Average Working Capital In FY